

15.06.2015 - rev 003 - Maint ShoGui--003



SAPPI division of Vetroasfalto SpA

via Pascoli, 3 - 20060 Basiano MI Italy - tel +39.02.95769000 - fax +39.02.95760225 web http://www.sappi.it - email export@sappi.it

Ease of maintenance is one of the hallmarks of roofing systems. Reference guides now make it even easier for a building owner to institute a semiannual maintenance program to maximize his roofing investment. Flexible membrane roof system, is a broad category comprising thermoset, thermoplastic and modified bitumen materials, typically pre-fabricated in a factory under strict quality controls. They are mostly covered by warranties that always call for periodic maintenance inspections and provisions.

In fact, warranties can be voided by the lack of regularly scheduled roof inspections and maintenance. Periodic preventive maintenance can prevent small, easily handled problems from becoming disruptive, big-budget nightmares. Proper repairs to a roof system can prolong the roof's service life and enhance the value of the original investment made in it

Maintenance issues are attracting more attention from the roofing industry as a whole. A number of roofing contractors have set up roof maintenance and-or roof management programs to handle these concerns in an ongoing, professional way, freeing facility managers to concentrate on other areas. Regardless of who does it, regular inspections of the roof system should be made in both the fall and the spring; special inspections should also be made when extraordinary events occur, such as extreme storms or the installation of new rooftop equipment

▶ BASIC ROOF INSPECTION PROCEDURES:

Perhaps surprisingly, the starting point of a roof inspection should be the interior of a building. The interior walls and ceilings should be examined for any signs of water staining which would indicate a problem above on the roof. The roof itself should then be visually inspected. The following key areas should be checked in this order:

- ▶ cap flashings
- ► edge metal
- ▶ base flashings
- ▶ penetrations
- ▶ field of the roof
- **▶** ballast
- ▶ roof adhesives
- ► surface coatings, if present

► CAP FLASHING, which are metal or other rigid covers at membrane terminations, should be inspected for:

- ► loose or missing fasteners
- ► loose or displaced sections of metal
- ▶ deformed metal that could collect water and funnel it through an end joint;
- ▶ corrosion
- ► missing or loose joint covers
- ▶ sealants showing signs of cracking, or weathering or ageing

▶ EDGE METAL, installed at the edge of a roofing system to terminate the roof and provide waterproof flashing, should be checked for :

- ► loose or missing fasteners
- ► loose or missing stripped-in flashing
- ▶ splits in the stripping at metal flashing joints
- ► corroded metal

15.06.2015 - rev 003 - Maint ShoGui--003



SAPPI division of Vetroasfalto SpA

via Pascoli, 3 - 20060 Basiano MI Italy - tel +39.02.95769000 - fax +39.02.95760225

web http://www.sappi.it - email export@sappi.it

- ▶ missing or displaced metal sections or joint covers
- ►open joints
- sealants displaying signs of cracking or weathering or ageing

BASE FLASHING, which are roof membrane terminations at walls and curbs, should then be looked at and watched for :

- ▶a secure and sealed top termination
- ▶ continuous adhesion of base flashing to substrate, with no loose membrane or extensive bridging
- ▶ a covered top seal of the membrane base flashing
- ► closed seams at the bottom of the base flashing at its attachment to the field membrane
- ► sealed seams at vertical laps
- ▶ sealants in good condition, without signs of cracking, weathering or ageing
- ▶base flashing material without signs of deterioration or building movements.

▶ PENETRETIONS are pipes, drains and other items that puncture the roof membrane. They must be flashed properly to assure a watertight roof. An inspector should examine the following :

- ► the drain clamping ring and drain strainer to ensure proper securement for a watertight seal at the membrane-to-drain interface
- ▶ thorough adhesion of sealant inside pitch pockets and membrane adhesion around the outside of pitch pockets
- ▶ pitch pockets containing adequate fill material to prevent water from collecting
- ▶ pipe boot flanges sealed tightly to the roof membrane
- ▶ a tight seal around pipe(s) at the top of pipe boots

▶ IN THE FIELD OF THE ROOF BE SURE THAT:

- ▶ no fasteners protrude against the membrane, causing a " tenting " effect
- ▶ the membrane contains no worn spots, deteriorated areas, or holes in the membrane;
- ▶ insulation panels are in their original positions
- ▶ there are no changes in insulation or substrate firmness when the roof is walked on adequate drainage is present
- ▶ around rooftop equipment, no areas have been degraded by equipment leaks or spills, or have been punctured by dropped tools or equipment parts from workers maintaining roof-mounted equipment.

▶IN BALLASTED SYSTEMS IT IS IMPORTANT TO NOTE:

- ▶ the removal of ballast or concrete pavers to inspect the membrane is not part of a routine inspection.
- ▶ ballast, if present, should be continuously redistributed, although occasional small bare spots, approximately the size of a person's foot, are generally acceptable. Use a push broom as necessary to cover the membrane and prevent uneven loading

If the roof membrane has a coating on it, it should be examined. Coatings will generally require reapplication(s) during the life of the roof system; frequency depends on many factors, such as the local environment, ponding water, roof slope, and the type and quality of the original coating. Recoating work is the responsibility of the building owner and should be performed by a professional roofing contractor. The inspector should also pick up debris like paper, bottles, broken glass, tree limbs and vegetation and dispose of it properly. Likewise, he should also remove obstructions, such as leaves or dirt from roof drains and/or scuppers, ensuring that they flow freely. Clogged drains and/or scuppers can lead to excessive ponding on the roof, which frequently causes leaks or even roof collapse

15.06.2015 - rev 003 - Maint ShoGui--003




SAPPI division of Vetroasfalto SpA

However, caution should be exercised when clearing debris from drains because significant suction can be created by draining water; it can quickly suck tools into a drain. If traffic patterns are developing across the roof, the owner should consult the membrane manufacturer to determine how to best protect the roof membrane from traffic. A number of different walking pads or systems are available to address this issue. Roof inspection may uncover the need for repairs in a variety of categories, including spot patches, emergency repairs, general repairs and permanent repairs. If membrane repairs are needed, they should be performed by a professional roofing contractor. Not doing so could also void the warranty. And in keeping with typical warranty requirements, the manufacturer of a warranted roof system should be notified promptly about the need for repair(s) and the procedures to be followed. All procedures should be documented in order to create an informative history of a roof system's performance

A GALLERY, NON EXHAUSTIVE, OF INSPECTIONS




DEBRIS



BALLAST



PENETRATIONS



FASTENERS

15.06.2015 - rev 003 - Maint ShoGui--003



SAPPI division of Vetroasfalto SpA

via Pascoli, 3 - 20060 Basiano MI Italy - tel +39.02.95769000 - fax +39.02.95760225

web http://www.sappi.it - email export@sappi.it



WATER STAIN



SELVEDGE DETACHMENT



TENSIONING



SURFACE COATING



TRANSIT AREAS



SLATE LOSS

15.06.2015 - rev 003 - Maint ShoGui--003



via Pascoli, 3 - 20060 Basiano MI Italy - tel +39.02.95769000 - fax +39.02.95760225 web http://www.sappi.it - email export@sappi.it




WATER DRAIN OUTLET



EDGE METAL



CAP FLASHING



WELDING CONTROL



STORED MATERIAL



TECHNICAL INSTALLATIONS

15.06.2015 - rev 003 - Maint ShoGui--003



via Pascoli, 3 - 20060 Basiano MI Italy - tel +39.02.95769000 - fax +39.02.95760225

web http://www.sappi.it - email export@sappi.it

GENERAL MAINTENANCE: building owners should institute a maintenance program to maximise their investment. Membranes are covered by warranties that require periodic maintenance inspections that can be by the lack of regularly scheduled roof inspections and maintenance. Periodic preventive maintenance can prevent small, easily handled problems from becoming disruptive, big-budget nightmares. Proper repairs to a roof system can prolong the roof's service life and enhance the value of the original investment



Basic roof inspection procedures: the starting point of a roof inspection should actually be the interior of a building. The interior walls and ceilings should be examined for any signs of water staining which would indicate a problem above on the roof. The roof itself should then be visually inspected. The roof inspection should be undertaken by a suitably qualified tradesperson and he should be paid for his services. Maintenance is best carried out bi-annually in spring and autumn

01--ensure safe access can be gained to the roof and that relevant Health and Safety Procedures are followed when accessing and working on the roof. Safety harness attachment points or man safe systems should always be used where provided and necessary

02--the roof should be inspected and surveyed at least yearly and after any severe storms. Record details of access and persons involved

03--record details of any damage that requires attention. Report any signs of damage or degradation to the roofing contractor immediately. They can arrange for the necessary and appropriate remedial work to be carried out as necessary. It will be beneficial if a roof plan is produced and marked with co-ordinates record the results of inspections to avoid any confusion and provide an on-going record of roof performance, which can be compared year on year

04--remove all debris and leaves from rainwater outlets, chutes, gutters etc. All debris must be removed from the roof and not flushed down rainwater pipes. Roofs in the vicinity of tall trees should be inspected more frequently. It is recommend that leafs are removed in spring and autumn to avoid any growth



05—ensure that any protective flashings, edge trims or termination bars are secure and remain securely fixed

06--check all mastic sealant and mortar pointing for signs of degradation, and repair or renew as necessary

07--where promenade tiles or paving slab walkways exist, ensure that they are in good condition and securely fixed

08---ensure that any item of plant/equipment that may have been installed onto the roof is on a suitable support and that any fixings do not penetrate the waterproofing.

09--if membrane repairs are needed, they should be performed by a professional roofing contractor. Not doing so could also void the warranty. Meir Roofing and Insulation Supplies as the manufacturer's agent should be notified promptly about the need for repair(s) and the procedures followed. All procedures should be documented in order to create an informative history of a roof system's performance

15.06.2015 - rev 003 - Maint ShoGui--003



SAPPI division of Vetroasfalto SpA

a neglected roof maintenance can lead to a serious reapair or replacement need













15.06.2015 - rev 003 - Maint ShoGui--003



SAPPI division of Vetroasfalto SpA

via Pascoli, 3 - 20060 Basiano MI Italy - tel +39.02.95769000 - fax +39.02.95760225 web http://www.sappi.it - email export@sappi.it